# Purdue University Graduate School West Lafayette Enrollment Summary Fall Semester 2003-2004

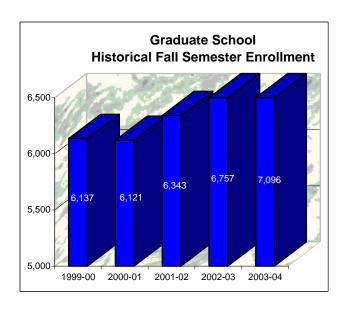
Total 2003-2004 Fall Enrollment: 7,096

Students by Classification					
Number % of To					
Doctoral	3,468	49%			
Master's	3,219	45%			
International Special	7	0%			
Teacher's License	12	0%			
Educational Specialist	1	0%			
Postbaccalaureate	361	5%			
Certificate	7	0%			
Post Degree	<u>21</u>	0%			
<i>GRAND TOTAL</i> 7,096 100					

Gender		
Men	4,436	63%
Women	2,660	37%

New/Continuing	Students

New	1,864	26%
Continuing	5,232	74%



## **Resident Status**

	<u>Number</u>	% of Total
Indiana Resident	1,602	23%
Nonresident	5,494	77%

Ethnic	Enro	llment

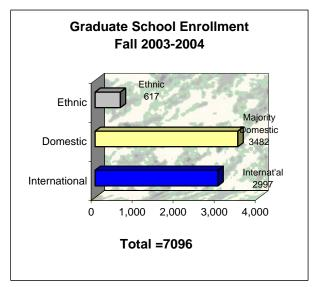
TOTAL ETHNIC	617	8%
Native American	<u>24</u>	<u>0%</u>
Hispanic American	155	2%
Asian American	196	3%
African American	242	3%

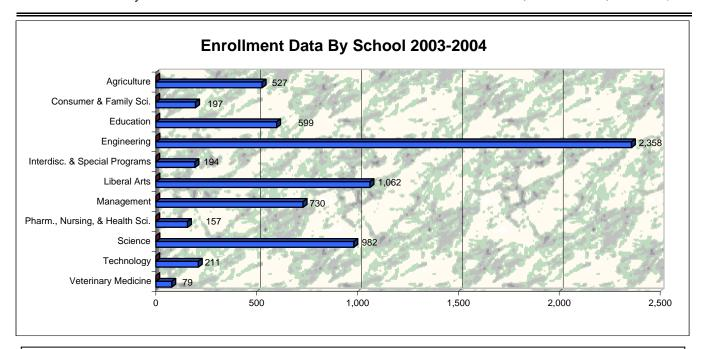
### **International Students**

New	705	10%
Continuing	<u>2,292</u>	<u>32%</u>
Total	2,997	42%

#### **Domestic Students**

4,099	58%
<u>2,940</u>	<u>41%</u>
1,159	16%
	<u>2,940</u>





## Comparative Enrollment Data By School -- Fall 2002-2003/2003-2004

	2002-2003	% of Total	2003-2004	% of Total
Agriculture	537	8%	527	7%
Consumer & Family Sciences	188	3%	197	3%
Education	591	9%	599	8%
Engineering	2,190	32%	2,358	33%
Liberal Arts	1,015	15%	1,062	15%
Management	705	10%	730	10%
Pharmacy, Nursing, & Health Sciences	157	2%	157	2%
Science	965	14%	982	14%
Technology	163	2%	211	3%
Veterinary Medicine	72	1%	79	1%
Interdisciplinary & Special Programs	<u>174</u>	3%	<u>194</u>	3%
TOTAL	6,757		7,096	

## **Comparative Enrollment Data -- 2002-2003/2003-2004**

Resident Status	2002-2003	% of Total	2003-2004	% of Total
Indiana Resident	1,576	23%	1,602	23%
Nonresident	5,181	77%	5,494	77%
Ethnic Enrollment	2002-2003	% of Total	2003-2004	% of Total
African American	241	4%	242	3%
Asian American	191	3%	196	3%
Hispanic American	145	2%	155	2%
Native American	23	0%	24	0%
International Students	2002-2003	% of Total	2003-2004	% of Total
Graduate	2,897	43%	2,997	42%
Gender	2002-2003	% of Total	2003-2004	% of Total
Total Men	4,254	63%	4,436	63%
Total Women	2,503	37%	2,660	37%
TOTAL	6,757		7,096	

# Comparative Enrollment Data -- 2002-2003/2003-2004

	0000 0000 1/	(T ( )	0000 0004	0/ <b>( T</b>
Department	2002-2003 %	of Lotal	2003-2004	% of Total
SCHOOL OF AGRICULTURE				
AGRICULTURAL ECONOMICS	97	1.44%	94	1.32%
AGRONOMY	73	1.08%	62	0.87%
ANIMAL SCIENCES	71	1.05%	65	0.92%
BIOCHEMISTRY	22	0.33%	21	0.30%
BOTANY AND PLANT PATHOLOGY	34	0.50%	38	0.54%
ENTOMOLOGY	29	0.43%	30	0.42%
EXTENSION EDUCATION	1	0.01%	1	0.01%
FOOD SCIENCE	49	0.73%	43	0.61%
FORESTRY AND NATURAL RESOURCES	69	1.02%	69	0.97%
HORTICULTURE AND LANDSCAPE ARCH	33	0.49%	30	0.42%
HORTIOGETORE AND EANDOOM E AROTT		0.4370	30	0.42 /0
SCHOOL OF EDUCATION				
CURRICULUM AND INSTRUCTION	279	4.13%	270	3.80%
EDUCATIONAL STUDIES	311	4.60%	328	4.62%
EDUCATIONAL STUDIES	311	4.00 /	320	4.02 /0
SCHOOL OF ENGINEERING				
AERONAUTICS AND ASTRONAUTICS	156	2.31%	187	2.64%
AGRICULTURAL AND BIOLOGICAL ENG.	60	0.89%	75	1.06%
BIOMEDICAL ENGINEERING	36	0.53%	37	0.52%
CHEMICAL ENGINEERING	108	1.60%	108	1.52%
CIVIL ENGINEERING	305	4.51%	309	4.35%
CONTINUING ENGINEERING EDUCATION	441	6.53%	513	7.23%
CONTINUING ENGINEERING EDUC(NTU)	3	0.04%	0	0.00%
ELECTRICAL AND COMPUTER ENGINEERING	512	7.58%	505	7.12%
INDUSTRIAL ENGINEERING	188	2.78%	185	2.61%
MATERIALS ENGINEERING	42	0.62%	54	0.76%
MECHANICAL ENGINEERING	366	5.42%	412	5.81%
NUCLEAR ENGINEERING	33	0.49%	48	0.68%
SCHOOL OF CONSUMER & FAMILY SCIENCES				
CONSUMER SCIENCES AND RETAILING	33	0.49%	36	0.51%
CHILD DEVELOPMENT & FAMILY STUDIES	72	1.07%	75	1.06%
FOODS AND NUTRITION	42	0.62%	48	0.68%
HOSPITALITY AND TOURISM MANAGEMENT	41	0.61%	38	0.54%
		0.0170		0.0170
SCHOOL OF LIBERAL ARTS				
AMERICAN STUDIES	45	0.67%	48	0.68%
AUDIOLOGY AND SPEECH SCIENCES	76	1.12%	80	1.13%
COMMUNICATION	96	1.42%	100	1.41%
COMPARATIVE LITERATURE	26	0.38%	32	0.45%
ENGLISH		3.33%		
	225		236	3.33%
FOREIGN LANGUAGES AND LITERATURES	59	0.87%	60	0.85%
HEALTH AND KINESIOLOGY	69	1.02%	72	1.01%
HISTORY	61	0.90%	67	0.94%
LINGUISTICS	23	0.34%	24	0.34%
PHILOSOPHY	44	0.65%	53	0.75%
POLITICAL SCIENCE	57	0.84%	57	0.80%
PSYCHOLOGICAL SCIENCES	97	1.44%	105	1.48%
SOCIOLOGY AND ANTHROPOLOGY	67	0.99%	69	0.97%
VISUAL AND PERFORMING ARTS	70	1.04%	59	0.83%
•				

ECONOMICS	COLLOCAL OF MANAGEMENT				
EXECUTIVE EDUCATION	SCHOOL OF MANAGEMENT		0 = 404	10	0.000/
MANAGEMENT   361   5.34%   377   5.31%   MANAGEMENT (GISMA/MBA-GERMANY)   69   1.02%   88   1.24%   35   0.52%   36   0.51%   0.52%   36   0.51%   0.52%   36   0.51%   0.52%   36   0.51%   0.77%   70   0.99%   0.					
MANAGEMENT (GISMA/MBA-GERMANY)         69         1.02%         88         1.24%           MANAGEMENT (MSIA)         35         0.52%         36         0.51%           ORG. BEHAVIOR & HUMAN RESOURCE MGMT         52         0.77%         70         0.99%           SCHOOL OF HEALTH SCIENCES           HEALTH SCIENCES         51         0.75%         37         0.52%           INDUSTRIAL AND PHYSICAL PHARMACY         29         0.43%         30         0.42%           MED CHEM AND MOLECULAR PHARMACOLOGY         59         0.87%         70         0.99%           PHARMACY PRACTICE         18         0.27%         20         0.28%           SCHOOL OF SCIENCE           BASIC MEDICAL SCIENCES         24         0.36%         22         0.31%           BIOLOGICAL SCIENCES         93         1.38%         109         1.54%           CHEMISTRY         299         4.43%         293         4.13%           CHEMISTRY         299         4.43%         293         4.13%           EARTH AND ATMOSPHERIC SCIENCES         192         2.84%         166         2.24%           EARTH AND ATMOSPHERIC SCIENCES         53         0.78%         56         0.79% <td></td> <td></td> <td></td> <td></td> <td></td>					
MANAGEMENT (MSIA)   35					
ORG. BEHAVIOR & HÚMAN RESOURCE MGMT         52         0.77%         70         0.99%           SCHOOL OF HEALTH SCIENCES         HEALTH SCIENCES         51         0.75%         37         0.52%           INDUSTRIAL AND PHYSICAL PHARMACY         29         0.43%         30         0.42%           MED CHEM AND MOLECULAR PHARMACOLOGY         59         0.87%         70         0.99%           PHARMACY PRACTICE         18         0.27%         20         0.28%           SCHOOL OF SCIENCE           BASIC MEDICAL SCIENCES         24         0.36%         22         0.31%           BIOLOGICAL SCIENCES         93         1.38%         109         1.54%           CHEMISTRY         299         4.43%         293         1.43%           COMPUTER SCIENCES         192         2.84%         166         2.34%           EARTH AND ATMOSPHERIC SCIENCES         53         0.78%         56         0.79%           MATHEMATICS         158         2.34%         156         2.20%           PHYSICS         95         1.41%         120         1.69%           STATISTICS         75         1.11%         82         1.16%           VETERINARY PATHOBIOLOGY         162 <td>,</td> <td></td> <td></td> <td></td> <td></td>	,				
SCHOOL OF HEALTH SCIENCES					
HEALTH SCIENCES	ORG. BEHAVIOR & HUMAN RESOURCE MGMT	52	0.77%	70	0.99%
HEALTH SCIENCES					
INDUSTRIAL AND PHYSICAL PHARMACY   29					
MED CHEM AND MOLECULAR PHARMACOLOGY         59         0.87%         70         0.99%           PHARMACY PRACTICE         18         0.27%         20         0.28%           SCHOOL OF SCIENCE           BASIC MEDICAL SCIENCES         24         0.36%         22         0.31%           BIOLOGICAL SCIENCES         93         1.38%         109         1.54%           CHEMISTRY         299         4.43%         293         4.13%           COMPUTER SCIENCES         192         2.84%         166         2.34%           EARTH AND ATMOSPHERIC SCIENCES         53         0.78%         56         0.79%           MATHEMATICS         158         2.34%         156         2.20%           PHYSICS         95         1.41%         120         1.69%           STATISTICS         75         1.11%         82         1.16%           VETERINARY CLINICAL SCIENCES         17         0.25%         23         0.32%           VETERINARY PATHOBIOLOGY         31         0.46%         34         0.48%           SCHOOL OF TECHNOLOGY           TECHNOLOGY         162         2.40%         198         2.79%           TECHNOLOGY         72					
PHARMACY PRACTICE					
SCHOOL OF SCIENCE				70	
BASIC MEDICAL SCIENCES         24         0.36%         22         0.31%           BIOLOGICAL SCIENCES         93         1.38%         109         1.54%           CHEMISTRY         299         4.43%         293         4.13%           COMPUTER SCIENCES         192         2.84%         166         2.34%           EARTH AND ATMOSPHERIC SCIENCES         53         0.78%         56         0.79%           MATHEMATICS         158         2.34%         156         2.20%           PHYSICS         95         1.41%         120         1.69%           STATISTICS         75         1.11%         82         1.16%           VETERINARY CLINICAL SCIENCES         17         0.25%         23         0.32%           VETERINARY PATHOBIOLOGY         31         0.46%         34         0.48%           SCHOOL OF TECHNOLOGY           TECHNOLOGY WEEKEND PROGRAM         1         0.01%         13         0.18%           INTERDISCIPLINARY AND SPECIAL PROGRAMS           BIOCHEMISTRY AND MOLECULAR BIOLOGY         72         1.07%         84         1.18%           GENETICS PROGRAM         13         0.19%         12         0.17%           GENETICS	PHARMACY PRACTICE	18	0.27%	20	0.28%
BASIC MEDICAL SCIENCES         24         0.36%         22         0.31%           BIOLOGICAL SCIENCES         93         1.38%         109         1.54%           CHEMISTRY         299         4.43%         293         4.13%           COMPUTER SCIENCES         192         2.84%         166         2.34%           EARTH AND ATMOSPHERIC SCIENCES         53         0.78%         56         0.79%           MATHEMATICS         158         2.34%         156         2.20%           PHYSICS         95         1.41%         120         1.69%           STATISTICS         75         1.11%         82         1.16%           VETERINARY CLINICAL SCIENCES         17         0.25%         23         0.32%           VETERINARY PATHOBIOLOGY         31         0.46%         34         0.48%           SCHOOL OF TECHNOLOGY           TECHNOLOGY WEEKEND PROGRAM         1         0.01%         13         0.18%           INTERDISCIPLINARY AND SPECIAL PROGRAMS           BIOCHEMISTRY AND MOLECULAR BIOLOGY         72         1.07%         84         1.18%           GENETICS PROGRAM         13         0.19%         12         0.17%           GENETICS					
BIOLOGICAL SCIENCES   93   1.38%   109   1.54%					
CHEMISTRY       299       4.43%       293       4.13%         COMPUTER SCIENCES       192       2.84%       166       2.34%         EARTH AND ATMOSPHERIC SCIENCES       53       0.78%       56       0.79%         MATHEMATICS       158       2.34%       156       2.20%         PHYSICS       95       1.41%       120       1.69%         STATISTICS       75       1.11%       82       1.16%         VETERINARY CLINICAL SCIENCES       17       0.25%       23       0.32%         VETERINARY PATHOBIOLOGY       31       0.46%       34       0.48%         SCHOOL OF TECHNOLOGY         TECHNOLOGY       162       2.40%       198       2.79%         TECHNOLOGY WEEKEND PROGRAM       1       0.01%       13       0.18%         INTERDISCIPLINARY AND SPECIAL PROGRAMS         BIOCHEMISTRY AND MOLECULAR BIOLOGY       72       1.07%       84       1.18%         GENETICS PROGRAM       13       0.19%       12       0.17%         GERONTOLOGY       0       0.00%       0       0.00%         GERONTOLOGY       0       0.00%       0       0.00%         GRADUATE SCHOOL       0 </td <td>BASIC MEDICAL SCIENCES</td> <td>24</td> <td>0.36%</td> <td>22</td> <td>0.31%</td>	BASIC MEDICAL SCIENCES	24	0.36%	22	0.31%
COMPUTER SCIENCES  EARTH AND ATMOSPHERIC SCIENCES  53 0.78% 56 0.79%  MATHEMATICS  158 2.34% 156 2.20%  PHYSICS  95 1.41% 120 1.69%  STATISTICS  75 1.11% 82 1.16%  VETERINARY CLINICAL SCIENCES  75 1.11% 82 1.16%  VETERINARY PATHOBIOLOGY  TECHNOLOGY  TO .01% 13 0.18%  INTERDISCIPLINARY AND SPECIAL PROGRAMS  BIOCHEMISTRY AND MOLECULAR BIOLOGY  GERONTOLOGY  GERONTOLOGY  TO 0.00% 0 0.00%  GRADUATE SCHOOL  MBA IN FOOD & AGRICULTURAL BUSINESS  MEDICAL EDUCATION  NEUROSCIENCE  17 0.25% 19 0.27%  PLANT BIOLOGY  21 0.31% 31 0.44%	BIOLOGICAL SCIENCES	93	1.38%	109	1.54%
EARTH AND ATMOSPHERIC SCIENCES 53 0.78% 56 0.79% MATHEMATICS 158 2.34% 156 2.20% PHYSICS 95 1.41% 120 1.69% STATISTICS 75 1.11% 82 1.16% VETERINARY CLINICAL SCIENCES 17 0.25% 23 0.32% VETERINARY PATHOBIOLOGY 31 0.46% 34 0.48% SCHOOL OF TECHNOLOGY 162 2.40% 198 2.79% TECHNOLOGY 162 2.40% 198 2.79% TECHNOLOGY 162 2.40% 198 2.79% TECHNOLOGY WEEKEND PROGRAM 1 0.01% 13 0.18% INTERDISCIPLINARY AND SPECIAL PROGRAMS BIOCHEMISTRY AND MOLECULAR BIOLOGY 72 1.07% 84 1.18% GENETICS PROGRAM 13 0.19% 12 0.17% GERONTOLOGY 0 0.00% 0 0.00% GRADUATE SCHOOL 0 0.00% 1 0.01% MBA IN FOOD & AGRICULTURAL BUSINESS 22 0.33% 16 0.23% MEDICAL EDUCATION 29 0.43% 31 0.44% NEUROSCIENCE 17 0.25% 19 0.27% PLANT BIOLOGY 21 0.31% 31 0.44%	CHEMISTRY	299	4.43%	293	4.13%
MATHEMATICS       158       2.34%       156       2.20%         PHYSICS       95       1.41%       120       1.69%         STATISTICS       75       1.11%       82       1.16%         VETERINARY CLINICAL SCIENCES       17       0.25%       23       0.32%         VETERINARY PATHOBIOLOGY       31       0.46%       34       0.48%         SCHOOL OF TECHNOLOGY         TECHNOLOGY       162       2.40%       198       2.79%         TECHNOLOGY WEEKEND PROGRAM       1       0.01%       13       0.18%         INTERDISCIPLINARY AND SPECIAL PROGRAMS         BIOCHEMISTRY AND MOLECULAR BIOLOGY       72       1.07%       84       1.18%         GENETICS PROGRAM       13       0.19%       12       0.17%         GERONTOLOGY       0       0.00%       0       0.00%         GRADUATE SCHOOL       0       0.00%       1       0.01%         MBA IN FOOD & AGRICULTURAL BUSINESS       22       0.33%       16       0.23%         MEDICAL EDUCATION       29       0.43%       31       0.44%         NEUROSCIENCE       17       0.25%       19       0.27%         PLANT BIOLOGY       <	COMPUTER SCIENCES	192	2.84%	166	2.34%
PHYSICS         95         1.41%         120         1.69%           STATISTICS         75         1.11%         82         1.16%           VETERINARY CLINICAL SCIENCES         17         0.25%         23         0.32%           VETERINARY PATHOBIOLOGY         31         0.46%         34         0.48%           SCHOOL OF TECHNOLOGY           TECHNOLOGY         162         2.40%         198         2.79%           TECHNOLOGY WEEKEND PROGRAM         1         0.01%         13         0.18%           INTERDISCIPLINARY AND SPECIAL PROGRAMS           BIOCHEMISTRY AND MOLECULAR BIOLOGY         72         1.07%         84         1.18%           GENETICS PROGRAM         13         0.19%         12         0.17%           GERONTOLOGY         0         0.00%         0         0.00%           GRADUATE SCHOOL         0         0.00%         1         0.01%           MBA IN FOOD & AGRICULTURAL BUSINESS         22         0.33%         16         0.23%           MEDICAL EDUCATION         29         0.43%         31         0.44%           NEUROSCIENCE         17         0.25%         19         0.27%           PLANT BIOLOGY	EARTH AND ATMOSPHERIC SCIENCES	53	0.78%	56	0.79%
STATISTICS       75       1.11%       82       1.16%         VETERINARY CLINICAL SCIENCES       17       0.25%       23       0.32%         VETERINARY PATHOBIOLOGY       31       0.46%       34       0.48%         SCHOOL OF TECHNOLOGY         TECHNOLOGY       162       2.40%       198       2.79%         TECHNOLOGY WEEKEND PROGRAM       1       0.01%       13       0.18%         INTERDISCIPLINARY AND SPECIAL PROGRAMS         BIOCHEMISTRY AND MOLECULAR BIOLOGY       72       1.07%       84       1.18%         GENETICS PROGRAM       13       0.19%       12       0.17%         GERONTOLOGY       0       0.00%       0       0.00%         GRADUATE SCHOOL       0       0.00%       1       0.01%         MBA IN FOOD & AGRICULTURAL BUSINESS       22       0.33%       16       0.23%         MEDICAL EDUCATION       29       0.43%       31       0.44%         NEUROSCIENCE       17       0.25%       19       0.27%         PLANT BIOLOGY       21       0.31%       31       0.44%	MATHEMATICS	158	2.34%	156	2.20%
VETERINARY CLINICAL SCIENCES         17         0.25%         23         0.32%           VETERINARY PATHOBIOLOGY         31         0.46%         34         0.48%           SCHOOL OF TECHNOLOGY           TECHNOLOGY         162         2.40%         198         2.79%           TECHNOLOGY WEEKEND PROGRAM         1         0.01%         13         0.18%           INTERDISCIPLINARY AND SPECIAL PROGRAMS           BIOCHEMISTRY AND MOLECULAR BIOLOGY         72         1.07%         84         1.18%           GENETICS PROGRAM         13         0.19%         12         0.17%           GERONTOLOGY         0         0.00%         0         0.00%           GRADUATE SCHOOL         0         0.00%         1         0.01%           MBA IN FOOD & AGRICULTURAL BUSINESS         22         0.33%         16         0.23%           MEDICAL EDUCATION         29         0.43%         31         0.44%           NEUROSCIENCE         17         0.25%         19         0.27%           PLANT BIOLOGY         21         0.31%         31         0.44%	PHYSICS	95	1.41%	120	1.69%
VETERINARY PATHOBIOLOGY         31         0.46%         34         0.48%           SCHOOL OF TECHNOLOGY           TECHNOLOGY         162         2.40%         198         2.79%           TECHNOLOGY WEEKEND PROGRAM         1         0.01%         13         0.18%           INTERDISCIPLINARY AND SPECIAL PROGRAMS           BIOCHEMISTRY AND MOLECULAR BIOLOGY         72         1.07%         84         1.18%           GENETICS PROGRAM         13         0.19%         12         0.17%           GERONTOLOGY         0         0.00%         0         0.00%           GRADUATE SCHOOL         0         0.00%         1         0.01%           MBA IN FOOD & AGRICULTURAL BUSINESS         22         0.33%         16         0.23%           MEDICAL EDUCATION         29         0.43%         31         0.44%           NEUROSCIENCE         17         0.25%         19         0.27%           PLANT BIOLOGY         21         0.31%         31         0.44%	STATISTICS	75	1.11%	82	1.16%
SCHOOL OF TECHNOLOGY           TECHNOLOGY         162         2.40%         198         2.79%           TECHNOLOGY WEEKEND PROGRAM         1         0.01%         13         0.18%           INTERDISCIPLINARY AND SPECIAL PROGRAMS           BIOCHEMISTRY AND MOLECULAR BIOLOGY         72         1.07%         84         1.18%           GENETICS PROGRAM         13         0.19%         12         0.17%           GERONTOLOGY         0         0.00%         0         0.00%           GRADUATE SCHOOL         0         0.00%         1         0.01%           MBA IN FOOD & AGRICULTURAL BUSINESS         22         0.33%         16         0.23%           MEDICAL EDUCATION         29         0.43%         31         0.44%           NEUROSCIENCE         17         0.25%         19         0.27%           PLANT BIOLOGY         21         0.31%         31         0.44%	VETERINARY CLINICAL SCIENCES	17	0.25%	23	0.32%
TECHNOLOGY         162         2.40%         198         2.79%           TECHNOLOGY WEEKEND PROGRAM         1         0.01%         13         0.18%           INTERDISCIPLINARY AND SPECIAL PROGRAMS           BIOCHEMISTRY AND MOLECULAR BIOLOGY         72         1.07%         84         1.18%           GENETICS PROGRAM         13         0.19%         12         0.17%           GERONTOLOGY         0         0.00%         0         0.00%           GRADUATE SCHOOL         0         0.00%         1         0.01%           MBA IN FOOD & AGRICULTURAL BUSINESS         22         0.33%         16         0.23%           MEDICAL EDUCATION         29         0.43%         31         0.44%           NEUROSCIENCE         17         0.25%         19         0.27%           PLANT BIOLOGY         21         0.31%         31         0.44%	VETERINARY PATHOBIOLOGY	31	0.46%	34	0.48%
TECHNOLOGY         162         2.40%         198         2.79%           TECHNOLOGY WEEKEND PROGRAM         1         0.01%         13         0.18%           INTERDISCIPLINARY AND SPECIAL PROGRAMS           BIOCHEMISTRY AND MOLECULAR BIOLOGY         72         1.07%         84         1.18%           GENETICS PROGRAM         13         0.19%         12         0.17%           GERONTOLOGY         0         0.00%         0         0.00%           GRADUATE SCHOOL         0         0.00%         1         0.01%           MBA IN FOOD & AGRICULTURAL BUSINESS         22         0.33%         16         0.23%           MEDICAL EDUCATION         29         0.43%         31         0.44%           NEUROSCIENCE         17         0.25%         19         0.27%           PLANT BIOLOGY         21         0.31%         31         0.44%					
TECHNOLOGY WEEKEND PROGRAM         1         0.01%         13         0.18%           INTERDISCIPLINARY AND SPECIAL PROGRAMS           BIOCHEMISTRY AND MOLECULAR BIOLOGY         72         1.07%         84         1.18%           GENETICS PROGRAM         13         0.19%         12         0.17%           GERONTOLOGY         0         0.00%         0         0.00%           GRADUATE SCHOOL         0         0.00%         1         0.01%           MBA IN FOOD & AGRICULTURAL BUSINESS         22         0.33%         16         0.23%           MEDICAL EDUCATION         29         0.43%         31         0.44%           NEUROSCIENCE         17         0.25%         19         0.27%           PLANT BIOLOGY         21         0.31%         31         0.44%	SCHOOL OF TECHNOLOGY				
INTERDISCIPLINARY AND SPECIAL PROGRAMS	TECHNOLOGY	162	2.40%	198	2.79%
BIOCHEMISTRY AND MOLECULAR BIOLOGY       72       1.07%       84       1.18%         GENETICS PROGRAM       13       0.19%       12       0.17%         GERONTOLOGY       0       0.00%       0       0.00%         GRADUATE SCHOOL       0       0.00%       1       0.01%         MBA IN FOOD & AGRICULTURAL BUSINESS       22       0.33%       16       0.23%         MEDICAL EDUCATION       29       0.43%       31       0.44%         NEUROSCIENCE       17       0.25%       19       0.27%         PLANT BIOLOGY       21       0.31%       31       0.44%	TECHNOLOGY WEEKEND PROGRAM	1	0.01%	13	0.18%
BIOCHEMISTRY AND MOLECULAR BIOLOGY       72       1.07%       84       1.18%         GENETICS PROGRAM       13       0.19%       12       0.17%         GERONTOLOGY       0       0.00%       0       0.00%         GRADUATE SCHOOL       0       0.00%       1       0.01%         MBA IN FOOD & AGRICULTURAL BUSINESS       22       0.33%       16       0.23%         MEDICAL EDUCATION       29       0.43%       31       0.44%         NEUROSCIENCE       17       0.25%       19       0.27%         PLANT BIOLOGY       21       0.31%       31       0.44%					
GENETICS PROGRAM       13       0.19%       12       0.17%         GERONTOLOGY       0       0.00%       0       0.00%         GRADUATE SCHOOL       0       0.00%       1       0.01%         MBA IN FOOD & AGRICULTURAL BUSINESS       22       0.33%       16       0.23%         MEDICAL EDUCATION       29       0.43%       31       0.44%         NEUROSCIENCE       17       0.25%       19       0.27%         PLANT BIOLOGY       21       0.31%       31       0.44%	INTERDISCIPLINARY AND SPECIAL PROGRAMS				
GERONTOLOGY         0         0.00%         0         0.00%           GRADUATE SCHOOL         0         0.00%         1         0.01%           MBA IN FOOD & AGRICULTURAL BUSINESS         22         0.33%         16         0.23%           MEDICAL EDUCATION         29         0.43%         31         0.44%           NEUROSCIENCE         17         0.25%         19         0.27%           PLANT BIOLOGY         21         0.31%         31         0.44%	BIOCHEMISTRY AND MOLECULAR BIOLOGY	72	1.07%	84	1.18%
GRADUATE SCHOOL         0         0.00%         1         0.01%           MBA IN FOOD & AGRICULTURAL BUSINESS         22         0.33%         16         0.23%           MEDICAL EDUCATION         29         0.43%         31         0.44%           NEUROSCIENCE         17         0.25%         19         0.27%           PLANT BIOLOGY         21         0.31%         31         0.44%	GENETICS PROGRAM	13	0.19%	12	0.17%
MBA IN FOOD & AGRICULTURAL BUSINESS       22       0.33%       16       0.23%         MEDICAL EDUCATION       29       0.43%       31       0.44%         NEUROSCIENCE       17       0.25%       19       0.27%         PLANT BIOLOGY       21       0.31%       31       0.44%	GERONTOLOGY	0	0.00%	0	0.00%
MBA IN FOOD & AGRICULTURAL BUSINESS       22       0.33%       16       0.23%         MEDICAL EDUCATION       29       0.43%       31       0.44%         NEUROSCIENCE       17       0.25%       19       0.27%         PLANT BIOLOGY       21       0.31%       31       0.44%	GRADUATE SCHOOL	0	0.00%	1	0.01%
MEDICAL EDUCATION       29       0.43%       31       0.44%         NEUROSCIENCE       17       0.25%       19       0.27%         PLANT BIOLOGY       21       0.31%       31       0.44%	MBA IN FOOD & AGRICULTURAL BUSINESS	22	0.33%	16	
NEUROSCIENCE       17 0.25%       19 0.27%         PLANT BIOLOGY       21 0.31%       31 0.44%	MEDICAL EDUCATION	29	0.43%	31	
PLANT BIOLOGY 21 0.31% 31 0.44%		-			
	TOTAL	6,757	-0.0.70	7,096	