

GRAPE

Types

Concord, red flame, black, green, purple.

Selection Info

Select firm, plump, smooth, and crisp fruit. Grapes that are firmly attached to the stem are fresh.

Preparation

Grapes can be eaten raw or cooked.

Remove the grapes from the stems and wash them before eating or cooking with them.

Storage

Short-Term Storage: Store grapes loosely and unwashed in the refrigerator in a paper towel or plastic bag. Grapes can be stored this way for up to 5 days.

Long-Term Storage: Grapes can be canned, frozen, or made into juice or jelly.

LF

Looking for a source of fresh local fruits and vegetables???... Look here...www.purdue.edu/foodlink/about.php

Funding provided by USDA Speciality Crop Block Grant
Purdue University Cooperative Extension Service is an equal access/equal opportunity institution



GRAPE

Types

Concord, red flame, black, green, purple.

Selection Info

Select firm, plump, smooth, and crisp fruit. Grapes that are firmly attached to the stem are fresh.

Preparation

Grapes can be eaten raw or cooked.

Remove the grapes from the stems and wash them before eating or cooking with them.

Storage

Short-Term Storage: Store grapes loosely and unwashed in the refrigerator in a paper towel or plastic bag. Grapes can be stored this way for up to 5 days.

Long-Term Storage: Grapes can be canned, frozen, or made into juice or jelly.



GRAPE

Types

Concord, red flame, black, green, purple.

Selection Info

Select firm, plump, smooth, and crisp fruit. Grapes that are firmly attached to the stem are fresh.

Preparation

Grapes can be eaten raw or cooked.

Remove the grapes from the stems and wash them before eating or cooking with them.

Storage

Short-Term Storage: Store grapes loosely and unwashed in the refrigerator in a paper towel or plastic bag. Grapes can be stored this way for up to 5 days.

Long-Term Storage: Grapes can be canned, frozen, or made into juice or jelly.



Looking for a source of fresh local fruits and vegetables???... Look here...www.purdue.edu/foodlink/about.php

Funding provided by USDA Speciality Crop Block Grant
Purdue University Cooperative Extension Service is an equal access/equal opportunity institution



GRAPE

Types

Concord, red flame, black, green, purple.

Selection Info

Select firm, plump, smooth, and crisp fruit. Grapes that are firmly attached to the stem are fresh.

Preparation

Grapes can be eaten raw or cooked.

Remove the grapes from the stems and wash them before eating or cooking with them.

Storage

Short-Term Storage: Store grapes loosely and unwashed in the refrigerator in a paper towel or plastic bag. Grapes can be stored this way for up to 5 days.

Long-Term Storage: Grapes can be canned, frozen, or made into juice or jelly.



Looking for a source of fresh local fruits and vegetables???...
Look here... www.purdue.edu/foodlink/about.php

Looking for a source of fresh local fruits and vegetables???...

GRAPE AND CASHEW SALAD SANDWICH

Inaredients

3/4 cup dry roasted cashews (unsalted, coarsely chopped) 1 cup low-fat cottage cheese 1 1/2 cups red grapes (quartered) 1 celery stalk (chopped) ground black pepper (to taste) 2 tablespoons fresh parsley (chopped)

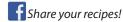
8 lettuce leaves 8 slices whole-grain bread

Directions

- 1. In a medium bowl, mix cottage cheese, grapes, celery, cashews, parsley, and ground black pepper.
- 2. Toast bread (optional).
- 3. Spread 1/4 of the salad mix on 4 of the bread slices.
- 4. Add two lettuce leaves to each sandwich, and top with second bread slice.







Nutrition Information			
Serving Size	¼ of recipe		
Nutrients	Amount	% Daily Value	
Total Calories	380		
Protein	19g		
Carbohydrates	45g	25	
Dietary Fiber	6g	15	
Total Fat	16g	25	
Saturated Fat	3.5g	18	
Sodium	430mg		



GRAPE AND CASHEW SALAD SANDWICH

Ingredients

3/4 cup dry roasted cashews (unsalted, coarsely chopped) 1 cup low-fat cottage cheese 1 1/2 cups red grapes (quartered) 1 celery stalk (chopped) ground black pepper (to taste) 2 tablespoons fresh parsley (chopped)

8 lettuce leaves 8 slices whole-grain bread

Directions

- 1. In a medium bowl, mix cottage cheese, grapes, celery, cashews, parsley, and ground black pepper.
- 2. Toast bread (optional).
- 3. Spread 1/4 of the salad mix on 4 of the bread slices.
- 4. Add two lettuce leaves to each sandwich, and top with second bread slice.







Nutrition Information			
Serving Size	¼ of recipe		
Nutrients	Amount	% Daily Value	
Total Calories	380		
Protein	19g		
Carbohydrates	45g	25	
Dietary Fiber	6g	15	
Total Fat	16g	25	
Saturated Fat	3.5g	18	
Sodium	430mg		
	Serving Size Nutrients Total Calories Protein Carbohydrates Dietary Fiber Total Fat Saturated Fat	Serving Size ¼ of recip Nutrients Amount Total Calories 380 Protein 19g Carbohydrates 45g Dietary Fiber 6g Total Fat 16g Saturated Fat 3.5g	

GRAPE AND CASHEW SALAD SANDWICH

Inaredients

3/4 cup dry roasted cashews (unsalted, coarsely chopped) 1 cup low-fat cottage cheese 1 1/2 cups red grapes (quartered) 1 celery stalk (chopped) ground black pepper (to taste) 2 tablespoons fresh parsley (chopped)

8 lettuce leaves

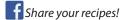
8 slices whole-grain bread

Directions

- 1. In a medium bowl, mix cottage cheese, grapes, celery, cashews, parsley, and ground black pepper.
- 2. Toast bread (optional).
- 3. Spread 1/4 of the salad mix on 4 of the bread slices.
- 4. Add two lettuce leaves to each sandwich, and top with second bread slice.







Nutrition Information			
Serving Size	¼ of recipe		
Nutrients	Amount	% Daily Value	
Total Calories	380		
Protein	19g		
Carbohydrates	45g	25	
Dietary Fiber	6g	15	
Total Fat	16g	25	
Saturated Fat	3.5g	18	
Sodium	430mg		



GRAPE AND CASHEW SALAD SANDWICH

Ingredients

3/4 cup dry roasted cashews (unsalted, coarsely chopped) 1 cup low-fat cottage cheese 1 1/2 cups red grapes (quartered) 1 celery stalk (chopped) ground black pepper (to taste) 2 tablespoons fresh parsley (chopped)

8 lettuce leaves

8 slices whole-grain bread

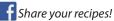
Directions

- 1. In a medium bowl, mix cottage cheese, grapes, celery, cashews, parsley, and ground black pepper.
- 2. Toast bread (optional).
- 3. Spread 1/4 of the salad mix on 4 of the bread slices.
- 4. Add two lettuce leaves to each sandwich, and top with second bread slice.

PURDUE







Nutrition Information					
Serving Size	¼ of recipe				
Nutrients	Amount	% Daily Value			
Total Calories	380				
Protein	19g				
Carbohydrates	45g	25			
Dietary Fiber	6g	15			
Total Fat	16g	25			
Saturated Fat	3.5g	18			
Sodium	430mg				

